For a Free Quote: Web: EnergyPal.com/solar Call: 1-800-990-3725 Email: contact@energypal.com

EnergyPal

Solar Panel Guide Specification Data Sheet

Upsolar Global Co., Ltd. UP-M250-270M-B UP-M255M-B

Also available on the web at EnergyPal.com/upsolar-global-co-ltd-solar-panels/up-m255m-b



6 Monocrystalline *PV module* **60 cells** *Black Series*

Key Features

UL 1000V Rated

Flexible Production*



Reinforced Module Warranty

High Efficiency

Universal Design (residential, commercial)

Salt Mist and Ammonia Resistant



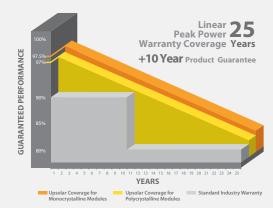




Secure Investment

Upsolar provides industry-leading product coverage for all our modules to ensure our customers achieve superior long-term value from their solar installations. In addition to a 10-year product warranty, which covers unanticipated module damage, Upsolar implements a 25-year performance guarantee known as the Reinforced Module Warranty.

Whereas traditional warranties feature a singular trigger point that results in drastic coverage reductions after just 10 years, our Linear Peak Power Warranty offers a gradual ramp that more accurately corresponds to system performance over 25 years.



Upsolar has teamed up with AIG Energy Warranty, a division of AIG, to provide system owners with a second layer of warranty protection through a deductible-free protection plan^{**} that insures up to 90 percent of equipment costs and delivers peace of mind for years to come.

*Upsolar has expanded its manufacturing operations in Asia, Europe and North America, keeping its modules duty-free in the event of new CVD or AD policies. Please ask about pricing, payment terms and conditions to meet your needs. **Coverage may not be available in all jurisdictions and is subject to actual policy language. Insurance and services provided by member companies of American International Group, Inc.

WWW.UPSOLAR.COM

Electrical Characteristics @ STC*

MODEL	UP-M250M-B	UP-M255M-B	UP-M260M-B	UP-M265M-B	UP-M270M-B	
Max Power Pm (Wp)	250	255	260	265	270	
Max Power Voltage Vm (V)	30.3	30.5	30.7	30.9	31.0	
Max Power Current Im (A)	8.24	8.36	8.48	8.60	8.72	
Open-Circuit Voltage Voc (V)	38.0	38.3	38.6	38.9	39.2	
Short-Circuit Current Isc (A)	8.70	8.80	8.90	9.00	9.10	
Module Efficiency	15.4%	15.7%	16.0%	16.3%	16.6%	
Maximum System Voltage (V)	1000(IEC)/1000(UL)					
Power Tolerance			0/+3%			
Series Fuse Rating (A)	20A					

*STC: Irradiance 1000 W/m², Module temperature 25°C, AM=1.5

Components & Mechanical Data

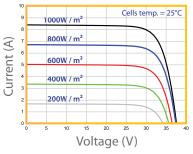
	Front Glass	High Transparency Tempered Glass 0.125" // 3.2 mm			
	Junction Box	IP 65 or above			
	Bypass Diode	3 diodes			
	Output Cables	1.0 m // IEC, UL approved (4 mm², 12AWG) (PV Wire Type)			
	Connectors	MC4 compatible (IP67, IEC and UL approved)			
	Frame	Anodized aluminium alloy type 6063-T5			
	Encapsulation Material	EVA (0.018'' // 0.45 mm ± 0.001'' // 0.03 mm thickness)			
	Back Sheet	Black multilayer polymer film			
	Temperature Range	-40°F to +194°F // -40°C to +90°C			
	Max Load	75 lbs / ft² (UL Standard) // 5400 Pa (IEC Standards)			
	Impact Resistance	Steel ball - 1.18 lbs // 535 g dropped from 51" // 1.3 m high			

Specifications

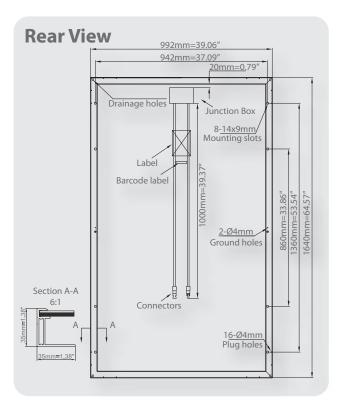
Cells	Monocrystalline silicon solar cells 6" x 6" // 156 mm x 156 mm
Cell Diameter	7.9" // 200 mm or above
Number of Cells	60 (6 x 10)
Dimensions (in // mm) 64.57 x 39.06 x 1.38 // 1640 x 992 x 35
Weight (lb // kg)	40.8 // 18.5

45 ± 2
0.05 ± 0.01
-0.30 ± 0.02
-0.02 ± 0.02
-0.42 ± 0.03
-0.43 ± 0.05

IV Curves



Deviation of Vm (V), Im (A), Voc (V) and Isc (A) of ±2.5%



Options Available

SolarEdge Integrated

Tigo Integrated